#### **CITY ACCOLADES**

- **♦ Top 25 Best Place to Live for Families** (Fortune Magazine)
- Best Places in CO for Young Families (Nerd Wallet)
- American City on the Rise (Nerd Wallet)
- All-American City (National Civic League)
- Millennium City (New York Times)







# Fountain

#### **LIFESTYLE AMMENITIES**

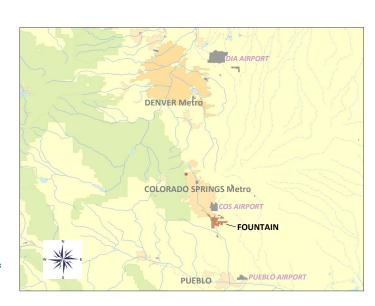
- ♦ 50 miles of Trails and Bike paths
- 1000+ acres of Open Space Parks
- Summer Farmer's Market
- 8+ Cultural/Equestrian/Naturalist Centers
- 13+ Community Events and Festivals annually
- 18+ City Sponsored Youth Sport/Rec Programs

Cost-of-Living in Fountain is comparatively lower by 21% on East coast and 16% lower on West coast

## **ACCESSIBILITY**

- 10 minutes/ 7mi Colorado Springs Airport www.flycos.com
- 15 minutes/ 12 mi Downtown Colorado Springs
- 25 minutes/ 27 mi City of Pueblo (south)
- 1.25 hours/75 mi City of Denver (north)
- 1.50 hours/ 95 mi Denver International Airport www.flydenver.com
- 2.5 hours/119 miles/ Ski Towns/Breckenridge

23.4 mins average Workforce Commute





# **ABOUT US**

Fountain is the gateway to the Pikes Peak region, offering access to affordable lifestyle in a pure Colorado setting; variety of activities, local fare, and entertainment abound.

2nd largest City within El Paso County

#### **DEMOGRAPHICS**

	City	Valley	Metro
Population	32,151	109,639	751,431
Median Age	32.4	30.2	36.4
Median Income	\$71,705	\$71,122	\$69,160
Single Family Home (median Sales price)	\$338,219	\$308,446	\$375,383



**Total Households** 11,181 **New Housing** 3,257

(7 yr. development que)

Source: ESRI

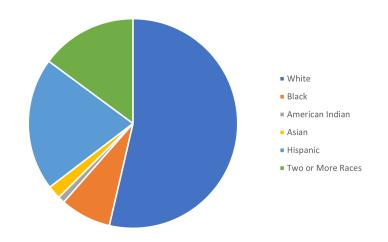
#### **POPULATION DIVERSITY**

White	69.6
Black	11.3
American Indian	1.3%
Asian	2.9%
Hispanic	20.7
Two or More Races	7.6%

Source: ESRI

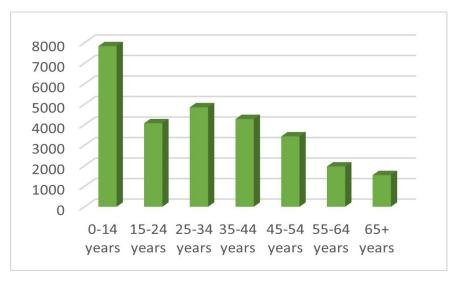
#### **SEGMENTATION**

Male	49%
Female	51%
Avg HH Size	3.00





WWW.FOUNTAINCOLORADO.ORG 719-322-2000 Q1 2023 WWW.FOUNTAINCOLORADO.ORG 719-322-2000 Q1 2023



Source: ESRI

#### **AGE % OF POPULATION**

0-14 years	7827
15-24 years	4069
25-34 years	4847
35-44 years	4276
45-54 years	3430
55-64 years	1963
65+ years	1542

54% population growth since 2000



Avg HH Income \$90,328 (U.S. National \$40,363)

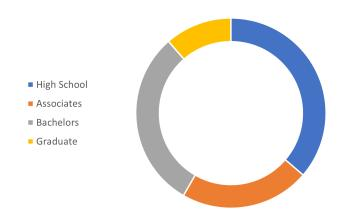
Median HH Income \$71,705

Per Capita Income (PCI) \$29,891

(U.S. National \$70,784)

(U.S. National \$69,288)

I of 4 Fastest Growing Counties in Colorado



Source:: ESRI; Yahoo

#### **EDUCATION**

High School Graduate (or GED)	24.2%		
Associate's Degree	14.7%		
Bachelor's Degree	20.2%		
Graduate Degree	7.6%		
** #2 Most-Educated State in U.S.			

87.1% k-12 Graduation Rate 42% Higher Education attainment

#### **TOP EMPLOYMENT INDUSTRIES**

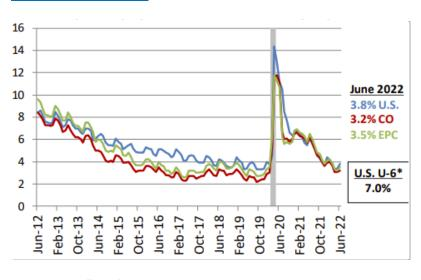
#### 541 businesses with 23,510 EE

- ♦ Homeland Security
- ♦ Trade & Transportation Logistics
- Specialized Manufacturing
- Creative Industries
- Retail Trade

### Military Veterans' Skill-sets

- ♦ Welding
- CDL-A
- Management
- CyberSecurity/ IT
- Construction

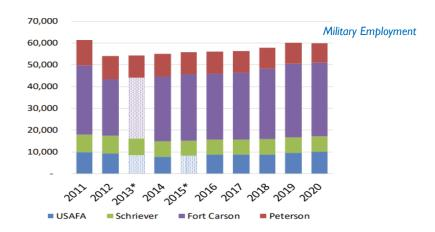
#### **UNEMPLOYMENT RATE**

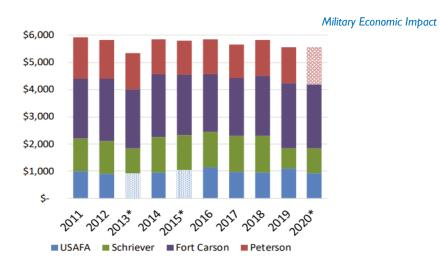


**Source:: UCCS College of Business** 

500 Veterans exit Ft. Carson Army Base monthly

# **MILITARY BASES in REGION**







64,814 Ft. Carson Army Base population; largest State employer

\$2.74B Ft. Carson Army Base **Economic Impact Value** 

\$8.171B Economic Impact Value of Four Military bases in the Region

**Source: UCCS College of Business** 

